2.1 Sentence Writing

Learning Objectives

- 1. Identify the components of a basic sentence.
- 2. Identify the four most serious writing errors.

Imagine you are reading a book for school. You need to find important details that you can use for an assignment. However, when you begin to read, you notice that the book has very little punctuation. Sentences fail to form complete paragraphs and instead form one block of text without clear organization. Most likely, this book would frustrate and confuse you. Without clear and concise sentences, it is difficult to find the information you need.

For both students and professionals, clear communication is important. Whether you are typing an e-mail or writing a report, it is your responsibility to present your thoughts and ideas clearly and precisely. Writing in complete sentences is one way to ensure that you communicate well. This section covers how to recognize and write basic sentence structures and how to avoid some common writing errors.

Components of a Sentence

Clearly written, complete sentences require key information: a subject, a verb and a complete idea. A sentence needs to make sense on its own. Sometimes, complete sentences are also called independent clauses. A clause is a group of words that may make up a sentence. An independent clause is a group of words that may stand alone as a complete, grammatically correct thought. The following sentences show independent clauses.

Independent Clause

{We went to the store.}{We bought the ingredients on our list},

Independent Clause

and then {we went home.}

37 · WRITING FOR SUCCESS

All complete sentences have at least one independent clause. You can identify an independent clause by reading it on its own and looking for the subject and the verb.

Subjects

When you read a sentence, you may first look for the subject, or what the sentence is about. The subject usually appears at the beginning of a sentence as a noun or a pronoun. A noun is a word that identifies a person, place, thing, or idea. A pronoun is a word that replaces a noun. Common pronouns are *I*, *he*, *she*, *it*, *you*, *they*, and *we*. In the following sentences, the subject is underlined once.

<u>Malik</u> is the project manager for this project. <u>He</u> will give us our assignments.

In these sentences, the subject is a person: *Malik*. The pronoun *He* replaces and refers back to *Malik*.

The <u>computer lab</u> is where we will work. <u>It</u> will be open twenty-four hours a day.

In the first sentence, the subject is a place: *computer lab*. In the second sentence, the pronoun *It* substitutes for *computer lab* as the subject.

The project will run for three weeks. It will have a guick turnaround.

In the first sentence, the subject is a thing: *project*. In the second sentence, the pronoun *It* stands in for the *project*.

Tip

In this chapter, please refer to the following grammar key:

Subjects are underlined once.

Verbs are underlined twice.

LV means linking verb, HV means helping verb, and V means action verb.

Compound Subjects

A sentence may have more than one person, place, or thing as the subject. These subjects are called compound subjects. Compound subjects are useful when you want to discuss several subjects at once.

Desmond and Maria have been working on that design for almost a year. Books, magazines, and online

articles are all good resources.

Prepositional Phrases

You will often read a sentence that has more than one noun or pronoun in it. You may encounter a group of words that includes a preposition with a noun or a pronoun. Prepositions connect a noun, pronoun, or verb to another word that describes or modifies that noun, pronoun, or verb. Common prepositions include *in*, *on*, *under*, *near*, *by*, *with*, and *about*. A group of words that begin with a preposition is called a prepositional phrase. A prepositional phrase begins with a preposition and modifies or describes a word. It cannot act as the subject of a sentence. The following circled phrases are examples of prepositional phrases.

We went on a business trip That restaurant with the famous pizza was on the way. We stopped for lunch

Exercise 1

Read the following sentences. Underline the subjects, and circle the prepositional phrases.

- 1. The gym is open until nine o'clock tonight.
- 2. We went to the store to get some ice.
- 3. The student with the most extra credit will win a homework pass.
- 4. Maya and Tia found an abandoned cat by the side of the road.
- 5. The driver of that pickup truck skidded on the ice.
- 6. Anita won the race with time to spare.
- 7. The people who work for that company were surprised about the merger.
- 8. Working in haste means that you are more likely to make mistakes.
- 9. The soundtrack has over sixty songs in languages from around the world.
- 10. His latest invention does not work, but it has inspired the rest of us.

Verbs

Once you locate the subject of a sentence, you can move on to the next part of a complete sentence: the verb. A verb is often an action word that shows what the subject is doing. A verb can also link the subject to a describing word. There are three types of verbs that you can use in a sentence: action verbs, linking verbs, or helping verbs.

Action Verbs

A verb that connects the subject to an action is called an action verb. An action verb answers the question *what is the subject doing?* In the following sentences, the action verbs are in italics.

The dog *barked* at the jogger.

He *gave* a short speech before we ate.

Linking Verbs

A verb can often connect the subject of the sentence to a describing word. This type of verb is called a linking verb because it links the subject to a describing word. In the following sentences, the linking verbs are in italics.

The coat was old and dirty.

The clock seemed broken.

If you have trouble telling the difference between action verbs and linking verbs, remember that an action verb shows that the subject is doing something, whereas a linking verb simply connects the subject to another word that describes or modifies the subject. A few verbs can be used as either action verbs or linking verbs.

Action Verb: The boy *looked* for his glove.

Linking Verb: The boy *looked* tired.

Although both sentences use the same verb, the two sentences have completely different meanings. In the first sentence, the verb describes the boy's action. In the second sentence, the verb describes the boy's appearance.

Helping Verbs

A third type of verb you may use as you write is a helping verb. Helping verbs are verbs that are used with the main verb to describe a mood or tense. Helping verbs are usually a form of *be*, *do*, or *have*. The word *can* is also used as a helping verb.

The restaurant is known for its variety of dishes.

She does speak up when prompted in class.

We have seen that movie three times.

She *can tell* when someone walks on her lawn.

(is, does, have, and can are helping verbs and known, speak up, seen, and tell are verbs)

Tip

Whenever you write or edit sentences, keep the subject and verb in mind. As you write, ask yourself these questions to keep yourself on track:

Subject: Who or what is the sentence about?

Verb: Which word shows an action or links the subject to a description?

Exercise 2

Copy each sentence onto your own sheet of paper and underline the verb(s) twice. Name the type of verb(s) used in the sentence in the space provided (LV, HV, or V).

- 1. The cat sounds ready to come back inside. _____
- 2. We have not eaten dinner yet. _____
- 3. It took four people to move the broken-down car.
- 4. The book was filled with notes from class. _____
- 5. We walked from room to room, inspecting for damages. _____
- 6. Harold was expecting a package in the mail.
- 7. The clothes still felt damp even though they had been through the dryer twice.
- 8. The teacher who runs the studio is often praised for his restoration work on old masterpieces.

Sentence Structure, Including Fragments and Run-ons

Now that you know what makes a complete sentence—a subject and a verb—you can use other parts of speech to build on this basic structure. Good writers use a variety of sentence structures to make their work more interesting. This section covers different sentence structures that you can use to make longer, more complex sentences.

Sentence Patterns

Six basic subject-verb patterns can enhance your writing. A sample sentence is provided for each pattern. As you read each sentence, take note of where each part of the sentence falls. Notice that some sentence patterns use action verbs and others use linking verbs.

Subject-Verb

Computers (subject) hum (verb)

Subject-Linking Verb-Noun

Computers (subject) are (linking verb) tool (noun)

Subject-Linking Verb-Adjective

<u>Computers</u> (subject) *are* (linking verb) expensive (adjective)

Subject-Verb-Adverb

Computers (subject) calculate (verb) quickly (adverb)

Subject-Verb-Direct Object

When you write a sentence with a direct object (DO), make sure that the DO receives the action of the verb.

Sally (subject) rides (verb) a motorcycle (direct object)

Subject-Verb-Indirect Object-Direct Object

In this sentence structure, an <u>indirect object</u> explains *to whom* or *to what* the action is being done. The indirect object is a noun or pronoun, and it comes before the direct object in a sentence.

My coworker (subject) *gave* (verb) me (indirect object) the reports (direct object)

Exercise 3

Use what you have learned so far to bring variety in your writing. Use the following lines or your own sheet of paper to write six sentences that practice each basic sentence pattern. When you have finished, label each part of the sentence (S, V, LV, N, Adj, Adv, DO, IO).

1. .	
5. 6	

Collaboration

Find an article in a newspaper, a magazine, or online that interests you. Bring it to class or post it online. Then, looking at a classmate's article, identify one example of each part of a sentence (S, V, LV, N, Adj, Adv, DO, IO). Please share or post your results.

Fragments

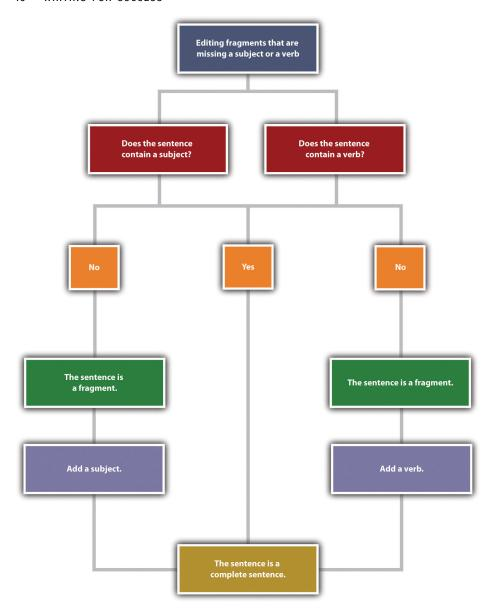
The sentences you have encountered so far have been independent clauses. As you look more closely at your past writing assignments, you may notice that some of your sentences are not complete. A sentence that is missing a subject or a verb is called a fragment. A fragment may include a description or may express part of an idea, but it does not express a complete thought.

Fragment: Children helping in the kitchen.

Complete sentence: Children helping in the kitchen **often make a mess**.

You can easily fix a fragment by adding the missing subject or verb. In the example, the sentence was missing a verb. Adding *often make a mess* creates an S-V-N sentence structure.

Figure 2.1 Editing Fragments That Are Missing a Subject or a Verb



See whether you can identify what is missing in the following fragments.

Fragment: Told her about the broken vase.

Complete sentence: I told her about the broken vase.

Fragment: The store down on Main Street.

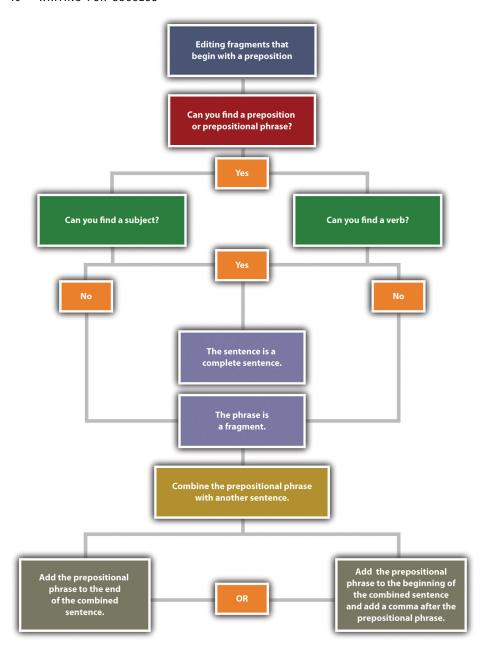
Complete sentence: The store down on Main Street **sells music**.

Common Sentence Errors

Fragments often occur because of some common error, such as starting a sentence with a preposition, a dependent word, an infinitive, or a gerund. If you use the six basic sentence patterns when you write, you should be able to avoid these errors and thus avoid writing fragments.

When you see a preposition, check to see that it is part of a sentence containing a subject and a verb. If it is not connected to a complete sentence, it is a fragment, and you will need to fix this type of fragment by combining it with another sentence. You can add the prepositional phrase to the end of the sentence. If you add it to the beginning of the other sentence, insert a comma after the prepositional phrase.

Figure 2.2 Editing Fragments That Begin with a Preposition



Example A

Incorrect: After walking over two miles. John remembered his wallet.

Correct: After walking over two miles, John remembered his wallet.

Correct: John remembered his wallet After after walking over two miles.

Example B

Incorrect: The dog growled at the vacuum cleaner. When it was switched on.

Correct: When the vacuum cleaner was switched on, the dog growled.

Correct: The dog growled at the vacuum cleaner When when it was switched on.

Clauses that start with a dependent word—such as *since*, *because*, *without*, or *unless*—are similar to prepositional phrases. Like prepositional phrases, these clauses can be fragments if they are not connected to an independent clause containing a subject and a verb. To fix the problem, you can add such a fragment to the beginning or end of a sentence. If the fragment is added at the beginning of a sentence, add a comma.

Incorrect: Because we lost power. The entire family overslept. **Correct:** Because we lost power, the entire family overslept.

Correct: The entire family overslept Because because we lost power.

Incorrect: He has been seeing a physical therapist. Since his accident. **Correct:** Since his accident, he has been seeing a physical therapist. **Correct:** He has been seeing a physical therapist Since since his accident.

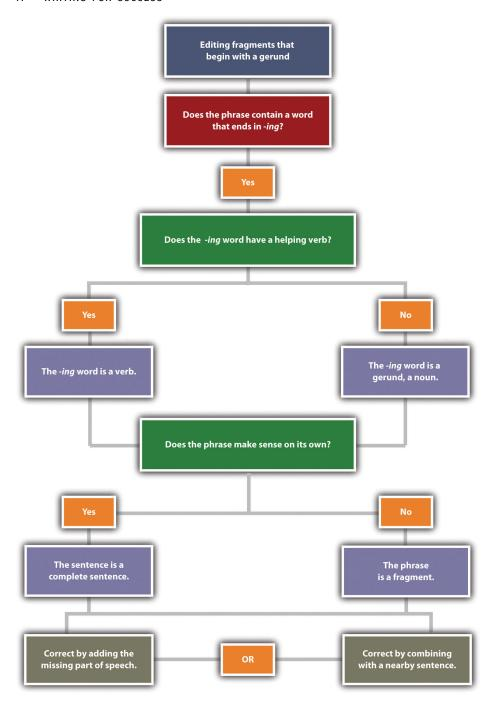
When you encounter a word ending in *-ing* in a sentence, identify whether or not this word is used as a verb in the sentence. You may also look for a helping verb. If the word is not used as a verb or if no helping verb is used with the *-ing* verb form, the verb is being used as a noun. An *-ing* verb form used as a noun is called a gerund.

Verb: I was (helping verb) working (verb) on homework until midnight.

Noun: Working until midnight makes me tired the next morning.

Once you know whether the *-ing* word is acting as a noun or a verb, look at the rest of the sentence. Does the entire sentence make sense on its own? If not, what you are looking at is a fragment. You will need to either add the parts of speech that are missing or combine the fragment with a nearby sentence.

Figure 2.3 Editing Fragments That Begin with Gerunds



Incorrect: Taking deep breaths. Saul prepared for his presentation.

Correct: Taking deep breaths, Saul prepared for his presentation.

Correct: Saul prepared for his presentation. He was taking deep breaths.

Incorrect: Congratulating the entire team. Sarah raised her glass to toast their success.

Correct: She was congratulating the entire team. Sarah raised her glass to toast their success.

Correct: Congratulating the entire team, Sarah raised her glass to toast their success.

Another error in sentence construction is a fragment that begins with an infinitive. An infinitive is a verb paired with the word *to*; for example, *to run*, *to write*, or *to reach*. Although infinitives are verbs, they can be used as nouns, adjectives, or adverbs. You can correct a fragment that begins with an infinitive by either combining it with another sentence or adding the parts of speech that are missing.

Incorrect: We needed to make three hundred more paper cranes. To reach the one thousand mark.

Correct: We needed to make three hundred more paper cranes **to** reach the one thousand mark.

Correct: We needed to make three hundred more paper cranes. **We wanted to** reach the one thousand mark.

Exercise 4

Copy the following sentences onto your own sheet of paper and circle the fragments. Then combine the fragment with the independent clause to create a complete sentence.

- 1. Working without taking a break. We try to get as much work done as we can in an hour.
- 2. I needed to bring work home. In order to meet the deadline.
- 3. Unless the ground thaws before spring break. We won't be planting any tulips this year.
- 4. Turning the lights off after he was done in the kitchen. Robert tries to conserve energy whenever possible.
- 5. You'll find what you need if you look. On the shelf next to the potted plant.
- 6. To find the perfect apartment. Deidre scoured the classifieds each day.

Run-on Sentences

Just as short, incomplete sentences can be problematic, lengthy sentences can be problematic too. Sentences with two or more independent clauses that have been incorrectly combined are known as run-on sentences. A run-on sentence may be either a fused sentence or a comma splice.

Fused sentence: A family of foxes lived under our shed young foxes played all over the yard.

Comma splice: We looked outside, the kids were hopping on the trampoline.

49 · WRITING FOR SUCCESS

When two complete sentences are combined into one without any punctuation, the result is a fused sentence. When two complete sentences are joined by a comma, the result is a comma splice. Both errors can easily be fixed.

Punctuation

One way to correct run-on sentences is to correct the punctuation. For example, adding a period will correct the run-on by creating two separate sentences.

Run-on: There were no seats left, we had to stand in the back.

Correct: There were no seats left. we We had to stand in the back.

Using a semicolon between the two complete sentences will also correct the error. A semicolon allows you to keep the two closely related ideas together in one sentence. When you punctuate with a semicolon, make sure that both parts of the sentence are independent clauses. For more information on semicolons, see Section 2.4.2 "Capitalize Proper Nouns".

Run-on: The accident closed both lanes of traffic we waited an hour for the wreckage to be cleared.

Complete sentence: The accident closed both lanes of traffic; we waited an hour for the wreckage to be cleared.

When you use a semicolon to separate two independent clauses, you may wish to add a transition word to show the connection between the two thoughts. After the semicolon, add the transition word and follow it with a comma. For more information on transition words, see Chapter 8 "The Writing Process: How Do I Begin?".

Run-on: The project was put on hold we didn't have time to slow down, so we kept working.

Complete sentence: The project was put on hold; **however**, we didn't have time to slow down, so we kept working.

Coordinating Conjunctions

You can also fix run-on sentences by adding a comma and a coordinating conjunction. A coordinating conjunction acts as a link between two independent clauses.

Tip

These are the seven coordinating conjunctions that you can use: *for*, *and*, *nor*, *but*, *or*, *yet*, and *so*. Use these words appropriately when you want to link the two independent clauses. The acronym *FANBOYS* will help you remember this group of coordinating conjunctions.

Run-on: The new printer was installed, no one knew how to use it.

Complete sentence: The new printer was installed, **but** no one knew how to use it.

Dependent Words

Adding dependent words is another way to link independent clauses. Like the coordinating conjunctions, dependent words show a relationship between two independent clauses.

Run-on: We took the elevator, the others still got there before us.

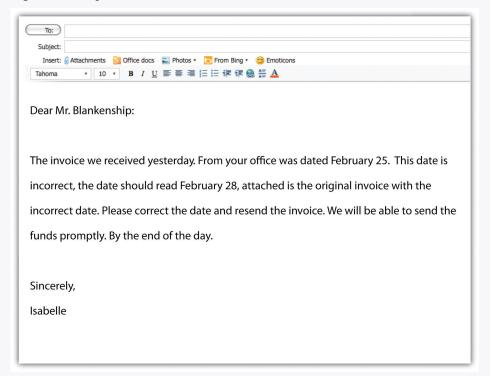
Complete sentence: Although we took the elevator, the others got there before us.

Run-on: Cobwebs covered the furniture, the room hadn't been used in years.

Complete sentence: Cobwebs covered the furniture **because** the room hadn't been used in years.

Writing at Work

Figure 2.4 Sample e-mail



Isabelle's e-mail opens with two fragments and two run-on sentences containing comma splices. The e-mail ends with another fragment. What effect would this e-mail have on Mr. Blankenship or other readers? Mr. Blankenship or other readers may not think highly of Isaebelle's communication skills or—worse—may not understand the message at all! Communications written in precise, complete sentences are not only more professional but also easier to understand. Before you hit the "send" button, read your e-mail carefully to make sure that the sentences are complete, are not run together, and are correctly punctuated.

Exercise 5

A reader can get lost or lose interest in material that is too dense and rambling. Use what you have learned about run-on sentences to correct the following passages:

- 1. The report is due on Wednesday but we're flying back from Miami that morning. I told the project manager that we would be able to get the report to her later that day she suggested that we come back a day early to get the report done and I told her we had meetings until our flight took off. We emailed our contact who said that they would check with his boss, she said that the project could afford a delay as long as they wouldn't have to make any edits or changes to the file our new deadline is next Friday.
- 2. Anna tried getting a reservation at the restaurant, but when she called they said that there was a waiting list so she put our names down on the list when the day of our reservation arrived we only

had to wait thirty minutes because a table opened up unexpectedly which was good because we were able to catch a movie after dinner in the time we'd expected to wait to be seated.

3. Without a doubt, my favorite artist is Leonardo da Vinci, not because of his paintings but because of his fascinating designs, models, and sketches, including plans for scuba gear, a flying machine, and a life-size mechanical lion that actually walked and moved its head. His paintings are beautiful too, especially when you see the computer enhanced versions researchers use a variety of methods to discover and enhance the paintings' original colors, the result of which are stunningly vibrant and yet delicate displays of the man's genius.

Key Takeaways

- A sentence is complete when it contains both a subject and verb. A complete sentence makes sense on its own.
- Every sentence must have a subject, which usually appears at the beginning of the sentence. A subject may be a noun (a person, place, or thing) or a pronoun.
- A compound subject contains more than one noun.
- A prepositional phrase describes, or modifies, another word in the sentence but cannot be the subject of a sentence.
- A verb is often an action word that indicates what the subject is doing. Verbs may be action verbs, linking verbs, or helping verbs.
- Variety in sentence structure and length improves writing by making it more interesting and more complex.
- Focusing on the six basic sentence patterns will enhance your writing.
- Fragments and run-on sentences are two common errors in sentence construction.
- Fragments can be corrected by adding a missing subject or verb. Fragments that begin with a preposition or a dependent word can be corrected by combining the fragment with another sentence.
- Run-on sentences can be corrected by adding appropriate punctuation or adding a coordinating conjunction.

Writing Application

Using the six basic sentence structures, write one of the following:

- 1. A work e-mail to a coworker about a presentation.
- 2. A business letter to a potential employer.
- 3. A status report about your current project.

4. A job description for your résumé.