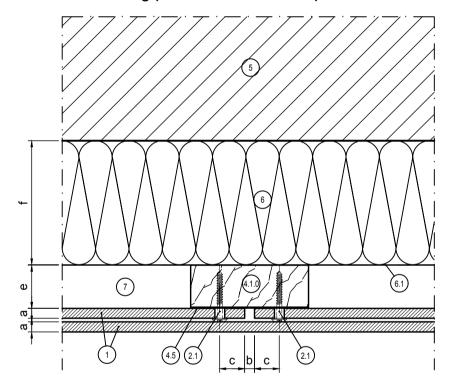
Horizontal section h1.1

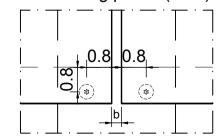
Detail fixing points at continuous panels



6.1 4.10 7

	LEGEND:
	Trespa® PURA NFC® panel
2.1	Fast fix screw (SFS Intec RVS A2 0.2 x 1.5 inch)
.1.0	Vertical wood batten (min. 37 - 43 x 1.3 inch)
ł.5	EPDM gasket
5	Wall
;	Insulation
5.1	Weather barrier membrane
,	Ventilated cavity

Detail fixing points (view)



GENERAL INFORMATION:

a Panel thickness 0.3 inch

b Joint width 0.3 inch.

Based on applicable building standards, regulations or certificates, wider joints may be permissible

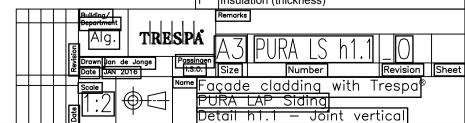
c Edge clearance min. 0.8 inch, max. 10 x panel thickness

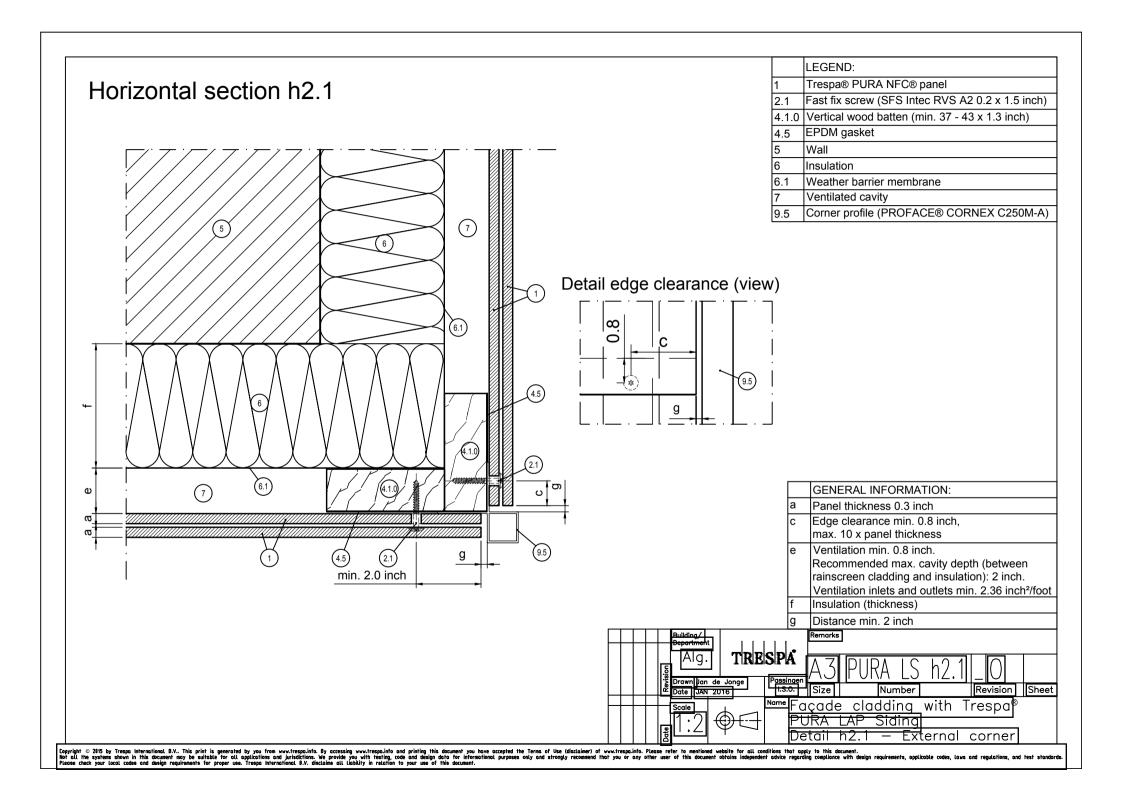
e Ventilation min. 0.8 inch.

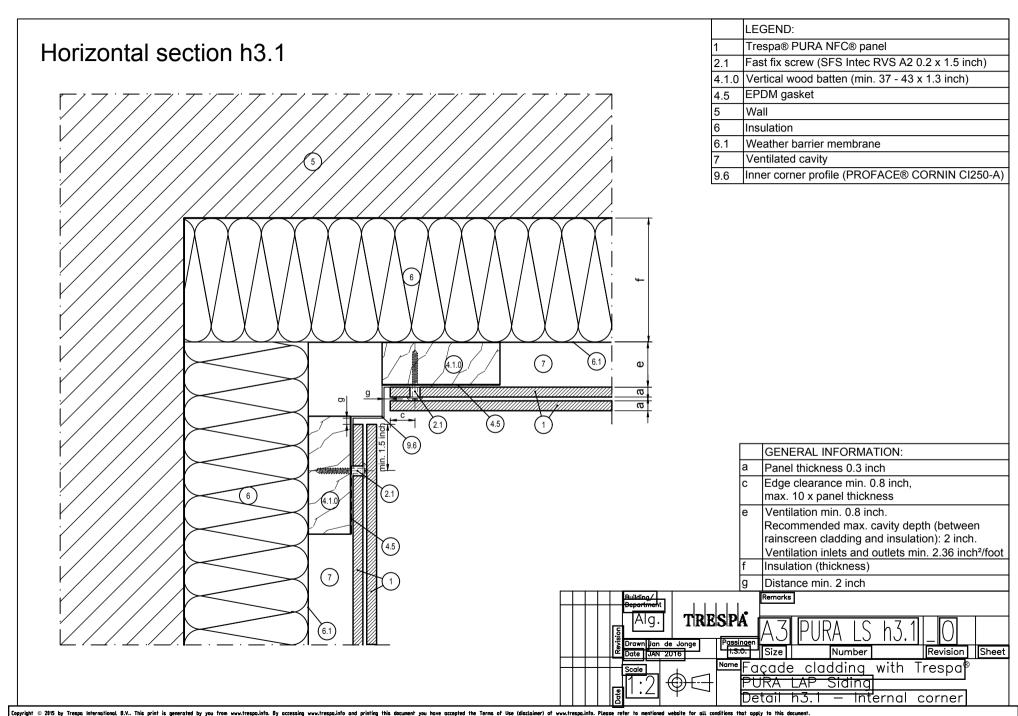
Recommended max. cavity depth (between rainscreen cladding and insulation): 2 inch.

Ventilation inlets and outlets min. 2.36 inch²/foot

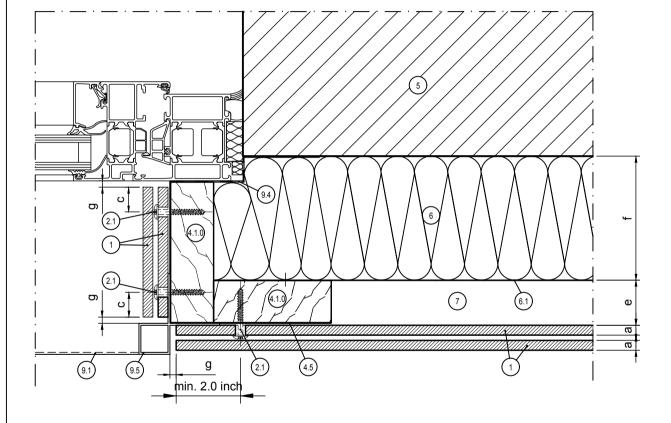
Insulation (thickness)







Horizontal section h4.1



	LEGEND:
1	Trespa® PURA NFC® panel
2.1	Fast fix screw (SFS Intec RVS A2 0.2 x 1.5 inch)
4.1.0	Vertical wood batten (min. 37 - 43 x 1.3 inch)
4.5	EPDM gasket
5	Wall
6	Insulation
6.1	Weather barrier membrane
7	Ventilated cavity
9.1	Window sill
9.4	Wind seal
9.5	Corner profile (PROFACE® CORNEX C250M-A)

GENERAL	INFORMATION
OLIVE VIL	II VI OI WIN THO I V

- a Panel thickness 0.3 inch
- c Edge clearance min. 0.8 inch, max. 10 x panel thickness
- e Ventilation min. 0.8 inch.

Recommended max. cavity depth (between rainscreen cladding and insulation): 2 inch.

Ventilation inlets and outlets min. 2.36 inch²/foot

f Insulation (thickness)

g Distance min. 2 inch

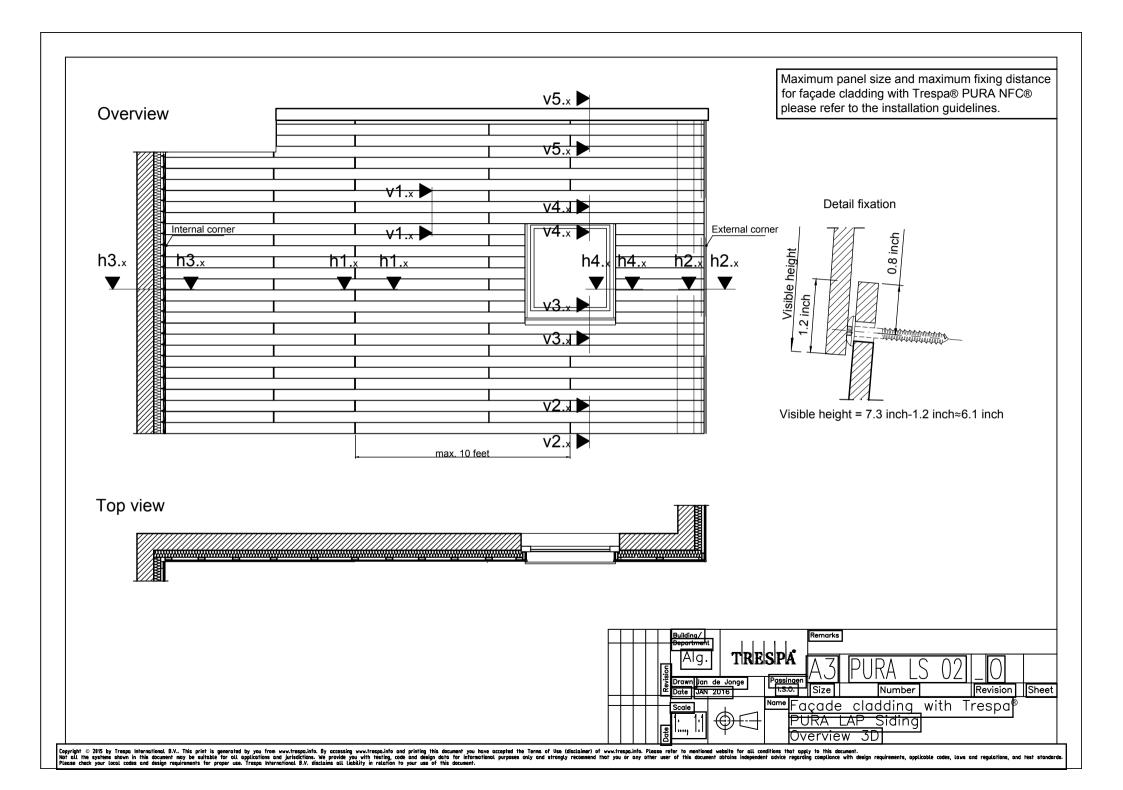
Building/
Bepartment

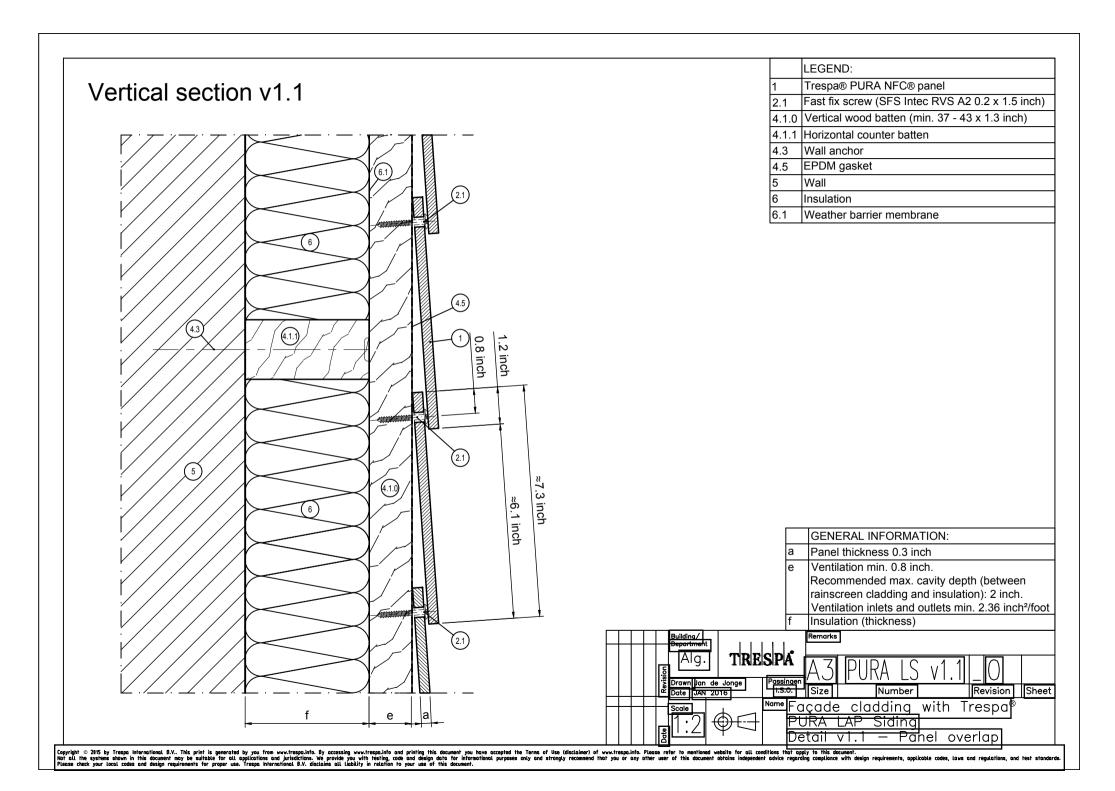
Alg. TRESPA

A3 PURA LS h4.1 | 0 |

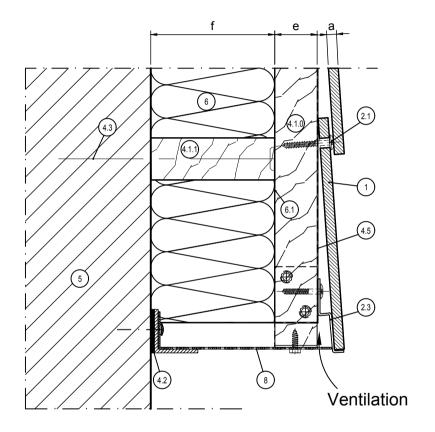
Drawn Jan de Jonge | Passingen | 1:50. | Size | Number | Revision | Sheet |

Scale | PURA LAP Siding | Detail h4.1 | Window reveal





Vertical section v2.1



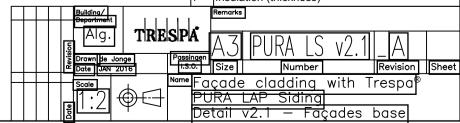
	LEGEND:
1	Trespa® PURA NFC® panel
2.1	Fast fix screw (SFS Intec RVS A2 0.2 x 1.5 inch)
2.3	Start profile (PROFACE® FINSTART FT90-A)
4.1.0	Vertical wood batten (min. 37 - 43 x 1.3 inch)
4.1.1	Horizontal counter batten
4.2	Thermal isolator
4.3	Wall anchor
4.5	EPDM gasket
5	Wall
6	Insulation
6.1	Weather barrier membrane
8	Perforated angle closure
	·

GENERAL INFORMATION:

- a Panel thickness 0.3 inch
- e Ventilation min. 0.8 inch.
 Recommended max. cavity depth (between

rainscreen cladding and insulation): 2 inch. Ventilation inlets and outlets min. 2.36 inch²/foot

Insulation (thickness)

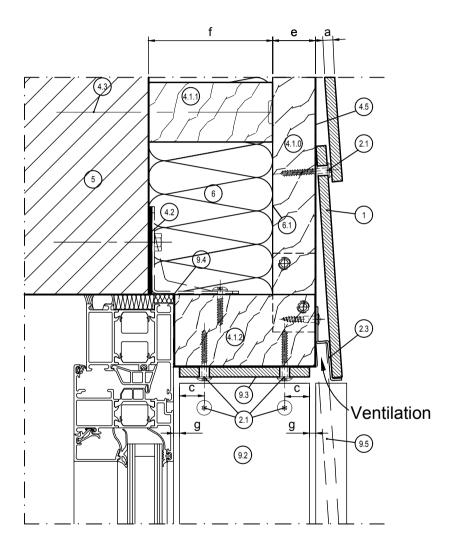


LEGEND: Trespa® PURA NFC® panel Vertical section v3.1 Fast fix screw (SFS Intec RVS A2 0.2 x 1.5 inch) 4.1.0 Vertical wood batten (min. 37 - 43 x 1.3 inch) 4.1.1 Horizontal counter batten Wall anchor EPDM gasket Wall Insulation Weather barrier membrane Ventilated cavity (*) Window sill 9.2 Window reveal with TRESPA® 9.4 Wind seal Corner profile (PROFACE® CORNEX C250M-A) Ventilation GENERAL INFORMATION: Panel thickness 0.3 inch Ventilation min. 0.8 inch. Recommended max. cavity depth (between rainscreen cladding and insulation): 2 inch. Ventilation inlets and outlets min. 2.36 inch²/foot [5] Insulation (thickness) Remarks TRESPA Number Revision Sheet acade claddina with Trespa PURA LAP Siding ₩indow sill

Copyright © 2815 by Trespa International B.V.. This print is generated by you from www.trespa.info. By accessing www.trespa.info. By accessing www.trespa.info and printing this document you have accepted the Terms of Use (disclaimer) of www.trespa.info. Please refer to mentioned website for all conditions that apply to this document.

Not all the systems shown in this document may be suitable for all conditions and jurisdictions. design data for informational purposes only and strongly recommend that you or any other user of this document obtains independent advice regarding compliance with design requirements, applicable codes, laws and regulations, and test standard Please Check; you local to the formation of the comment of the c

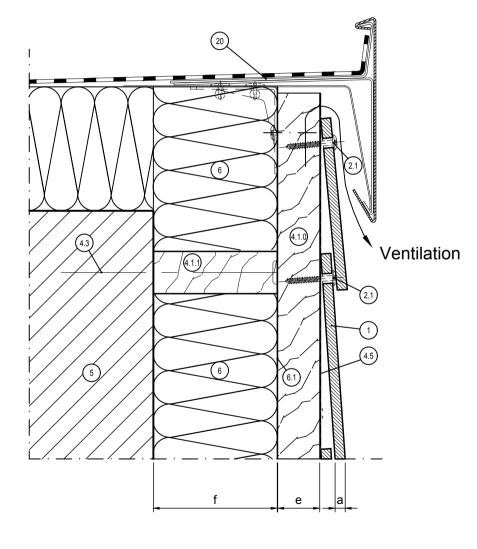
Vertical section v4.1



	. = 0 = 1 = 0
	LEGEND:
1	Trespa® PURA NFC® panel
2.1	Fast fix screw (SFS Intec RVS A2 0.2 x 1.5 inch)
2.3	Start profile (PROFACE® FINSTART FT90-A)
4.1.0	Vertical wood batten (min. 37 - 43 x 1.3 inch)
4.1.1	Horizontal counter batten
4.1.2	Partial wooden substructure
4.2	Thermal isolator
4.3	Wall anchor
4.5	EPDM gasket
5	Wall
6	Insulation
6.1	Weather barrier membrane
9.2	Window reveal with TRESPA®
9.3	Window head with TRESPA®
9.4	Wind seal
9.5	Corner profile (PROFACE® CORNEX C250M-A)
	-

	GENERAL INFORMATION:
а	Panel thickness 0.3 inch
С	Edge clearance min. 0.8 inch, max. 10 x panel thickness
е	Ventilation min. 0.8 inch. Recommended max. cavity depth (between rainscreen cladding and insulation): 2 inch. Ventilation inlets and outlets min. 2.36 inch²/foot
f	Insulation (thickness)

Vertical section v5.1



	LEGEND:
1	Trespa® PURA NFC® panel
2.1	Fast fix screw (SFS Intec RVS A2 0.2 x 1.5 inch)
4.1.0	Vertical wood batten (min. 37 - 43 x 1.3 inch)
4.1.1	Horizontal counter batten
4.3	Wall anchor
4.5	EPDM gasket
5	Wall
6	Insulation
6.1	Weather barrier membrane
20	Roof connection not part of TRESPA® delivery program

GENERAL INFORMATION:

a Panel thickness 0.3 inch

e Ventilation min. 0.8 inch.

Recommended max. cavity depth (between rainscreen cladding and insulation): 2 inch.

Ventilation inlets and outlets min. 2.36 inch²/foot

Insulation (thickness)

Building/
Pepartment

Alg. TRESPA

A3 PURA LS V5.1 | 0

Dawn Jan 2016 | 1:5:0. | Size | Number | Revision | Sheet |

Scale | Pura LAP Siding | Detail v5.1 | Roof soffit